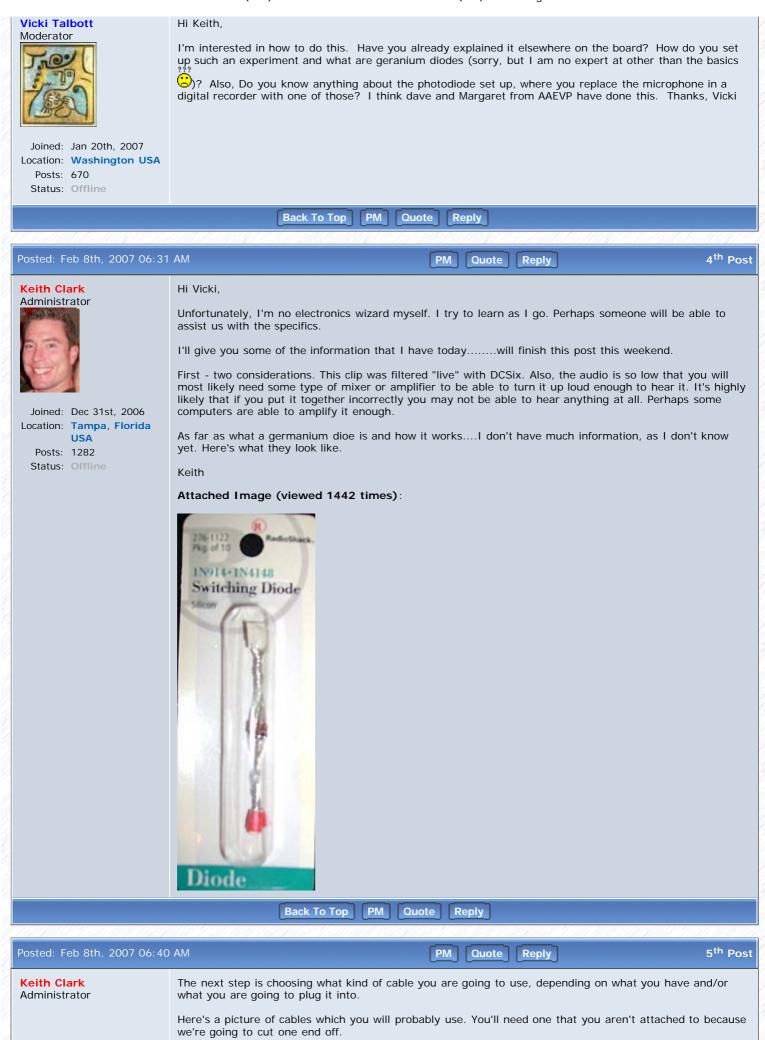


http://www.itcbridge.com/forum/view_topic.php?id=83&forum_id=5[09.04.2011 18:53:28]





Joined: Dec 31st, 2006 Location: Tampa, Florida USA Posts: 1282 Status: Offline The one on the top is a standard 1/8 inch plug - the kind you use for your walkman, headphones, and such. The one on the bottom is a 1/4 inch plug - the kind used for guitars and such.

Of course, an adapter will easily swith from one to the other - what matters is how the cable is made.

If you were to use the 1/8 inch cable, when you cut it you will most likely have a red and black cable inside, side by side. The black will be ground, and the red will be where the signal comes in. If you were to use the 1/4 inch cable, when you cut it you will have wires underneath the first layer of outer sheath which will be considered the ground. They will most likely run all around the outer sheath. After you have neatly twisted and separated these ground wires, you will need to shear the inner sheath to find the wire used for the signal - the one you'll attach the germanium diode to.

Here's a pic of cables.

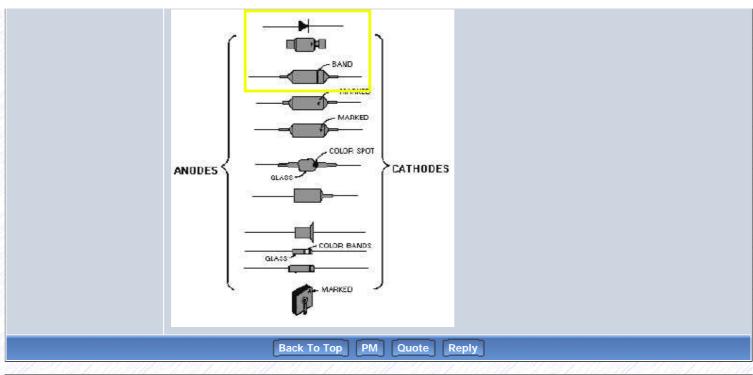
Keith

Attached Image (viewed 1513 times):



Back To Top PM Quote Reply

Posted: Feb 8th, 2007 06:48	AM PM Quote Reply 6 th Post
Keith Clark Administrator Itioned: Dec 31st, 2006 Location: Tampa, Florida USA Posts: 1282 Status: Offline	Here's a picture of diode markings. Diodes only allow the signal to flow one way, so it does matter which way it's pointing, or which end the band/marking is on. I used to have the schematic that is out there for germanium diodes and ITC - I have to find it again. I'm pretty sure it's on Worlditc.org. If I find it again, I'll let you know. Keith Attached Image (viewed 1443 times):



Posted: Feb 8th, 2007 07:C	2 AM PM Quote Reply 7 th Po
Keith Clark Administrator	And now for a picture of what I'm using. It's definitely a hack job at bestprobably not the proper way to do it, but it's how the file is recorded(and what I'm listening to right now)
and the second s	As you can see, the ground wire of the cable is screwed onto the metal of the little project box. It's supposed to be groundedmine isn't.
	A short antenna is soldered to the diode on one end, and the other end of the diode is soldered to the positive, or signal wires of the audio cable.
Joined: Dec 31st, 2006	This is the most basic hillbilly way to set it upthere are other diagrams out there which include various other electronic components such as coils, for tuning and adjustments.
ocation: Tampa, Florida USA	Keith
Posts: 1282 Status: Offline	Attached Image (viewed 1468 times):
	Back To Top PM Quote Reply
osted: Feb 8th, 2007 12:3	3 PM Quote Reply 8 th Po
Vicki Talbott Moderator	Hi Keith, Thanks so much for all the info and pictures. For someone who is not an "electronics expert" you know a lot. I have a friend who might be able to easily help me out here if I can get him away from his own experiments.



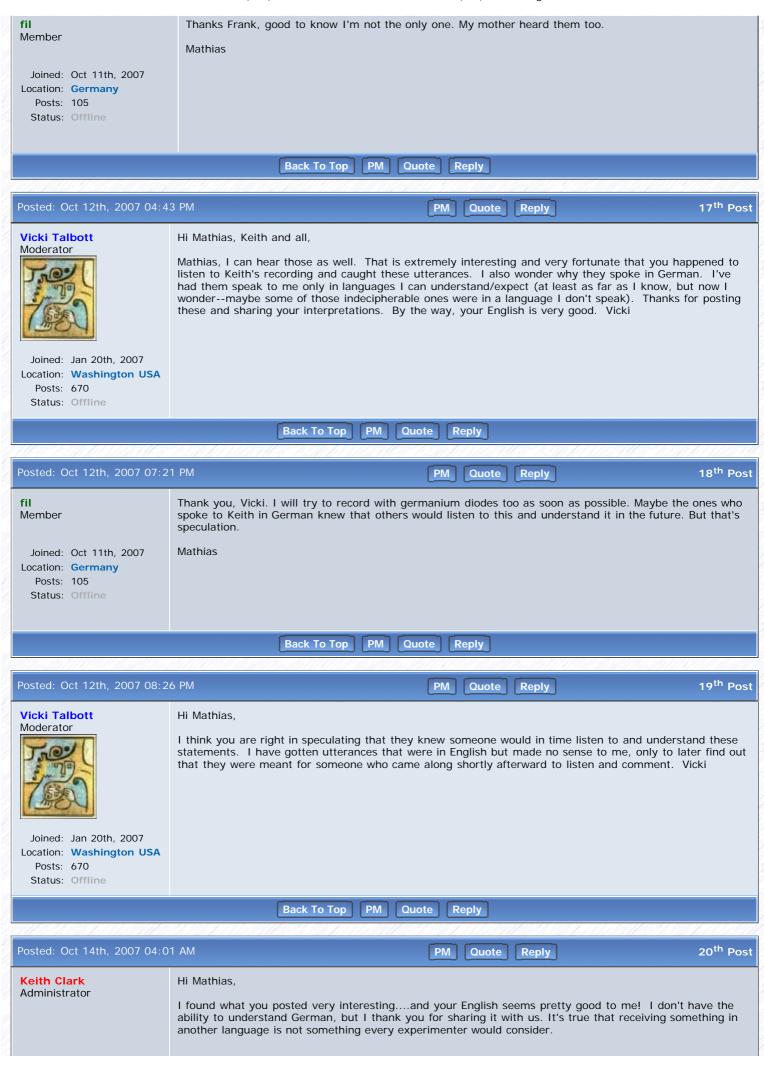
Back To Top PM Quote Reply

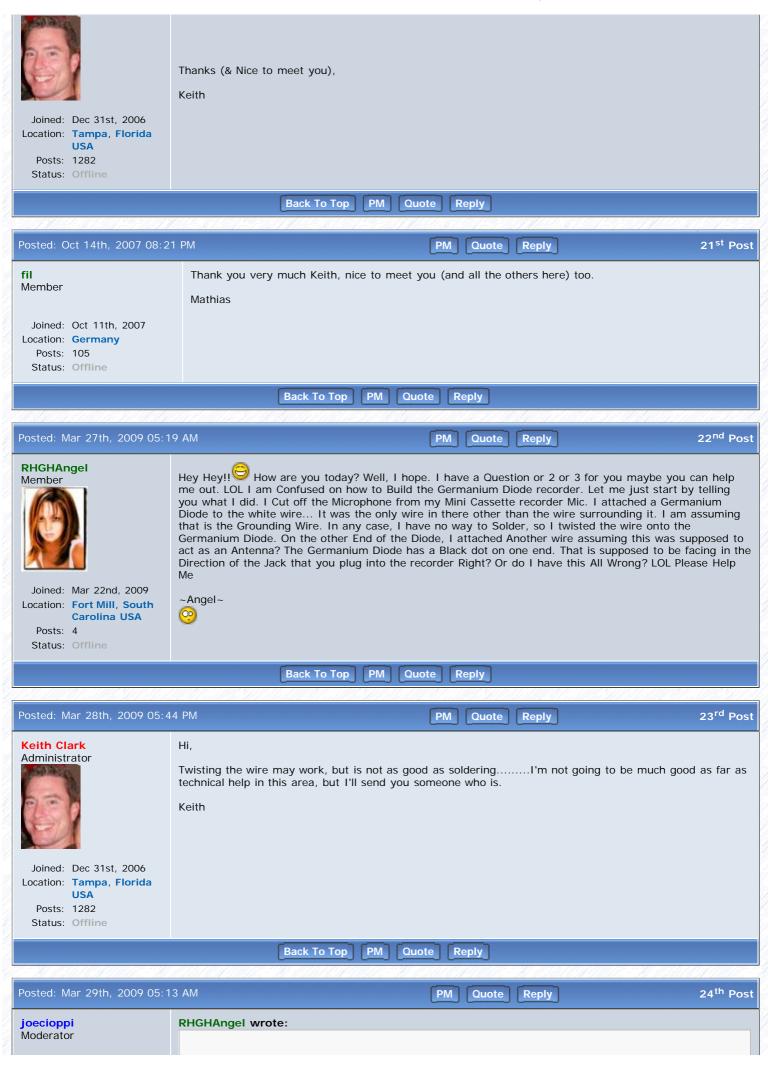
Posted: Feb 13th, 2007 08:2	27 AM PM Quote Reply 10 th Po	ost
Keith Clark Administrator	New diode recording today. Keith Attachment: Feb12 955pm diode.mp3 (Downloaded 419 times)	
Joined: Dec 31st, 2006 Location: Tampa, Florida USA Posts: 1282 Status: Offline		
	Back To Top PM Quote Reply	

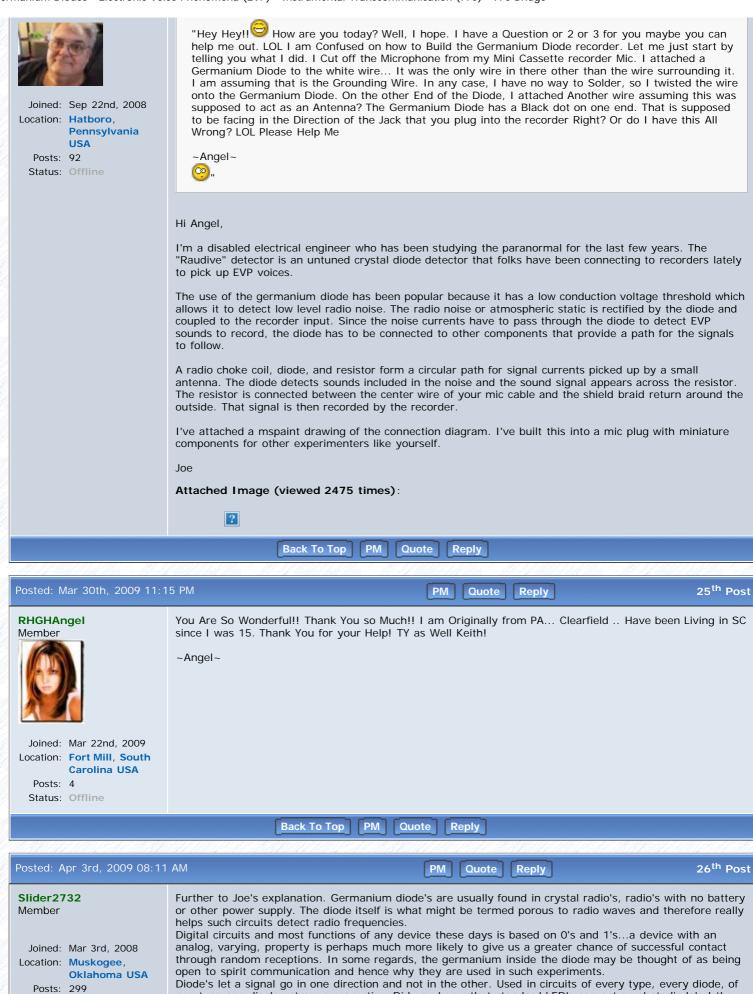
fil Hello Keith, Member I was searching for some infos on EVP and germanium diodes, so I found this site. I'm from Germany and my English ist not very good. But I must answer you, because you recorded some very clear voices (at least to me) in german in your recording "diode2.mp3". Location: Germany	Posted: Oct 11th, 2007 01:3	32 PM PM Quote Reply 11 th Post
Posts: 105 I found 4 voices, 2 of them in the reversed signal: Status: Offline 1. "Wir wollen reden mit dir." - "We want to talk with you." 2. "Wir leben hier, wir hören euch noch." - "We live here. We still hear you." 3. "Hier sind die Toten." (reversed) - "Here are the dead." 4. "Ich lebe hier weiter. Alle Sinne sind mir geblieben." (reversed) - "I live on here. All my senses remained."	Member Joined: Oct 11th, 2007 Location: Germany Posts: 105	 I was searching for some infos on EVP and germanium diodes, so I found this site. I'm from Germany and my English ist not very good. But I must answer you, because you recorded some very clear voices (at least to me) in german in your recording "diode2.mp3". I found 4 voices, 2 of them in the reversed signal: 1. "Wir wollen reden mit dir." - "We want to talk with you." 2. "Wir leben hier, wir hören euch noch." - "We live here. We still hear you." 3. "Hier sind die Toten." (reversed) - "Here are the dead." 4. "Ich lebe hier weiter. Alle Sinne sind mir geblieben." (reversed) - "I live on here. All my senses remained." My translation ist not very good, especially the last one. And I don't know why they talk in German to you, but these voices are so clear that I want you to know this. I will attach the snippets.



http://www.itcbridge.com/forum/view_topic.php?id=83&forum_id=5[09.04.2011 18:53:28]







Diode's let a signal go in one direction and not in the other. Used in circuits of every type, every diode, of any type can display strange properties. Did you know that standard LED's can act as photodiode's ! they will pass small currents based on the light level near them.

Photodiode's can be found in solar cells and also in PC mice. They are similarly widely used devices. The reactive material used in a diode usually dictates its intended use.

Status: Offline

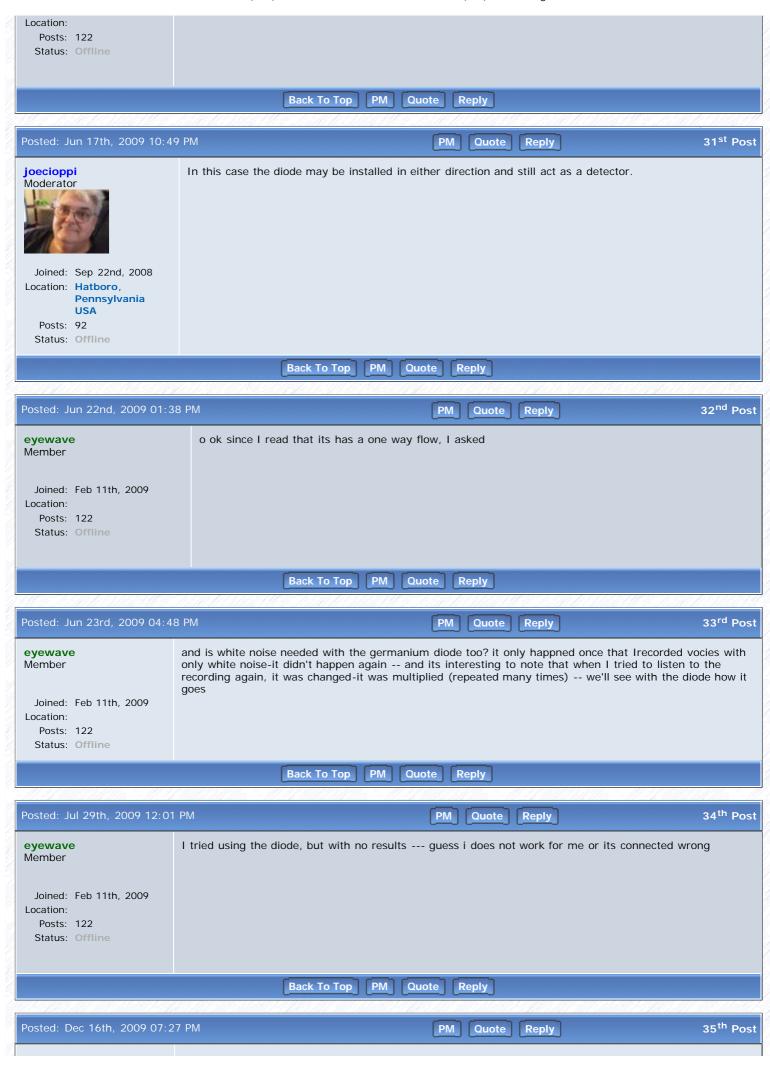
	like diodes. On the wiki for photodiode's is this interesting text: "Since transistors and ICs are made of semiconductors, and contain P-N junctions, almost every active component is potentially a photodiode. Many components, especially those sensitive to small currents, will
	not work correctly if illuminated, due to the induced photocurrents. In most components this is not desired, so they are placed in an opaque housing. Since housings are not completely opaque to X-rays or other high energy radiation, these can still cause many ICs to malfunction due to induced photo-currents."
	Imagine you are out at a cemetary and you have your voice recorder running. On returning home and analysing the recording, you hear a voice that wasn't heard at the time. The EVP may have been caused through diode leakage/reception characteristics ! You don't hear it at the time, it doesn't trip any auto recording feature and yet it is there. Between the microphone and final recording there are possibly thousands of diodes, certainly many on the circuit board that are glass and see through. These diodes are, I believe, a possibility for relaying the spirit voice information to the recording stage.
5	Last edited on Apr 3rd, 2009 08:20 AM by Slider2732
	Back To Top PM Quote Reply
Posted: Jun 2	2nd, 2009.05:00 PM PM Quote Reply 27 th Post

eyewave Member	from where can I buy this diode?				
Joined: Feb 11th, 2009 Location: Posts: 122 Status: Offline					
Back To Top PM Quote Reply					

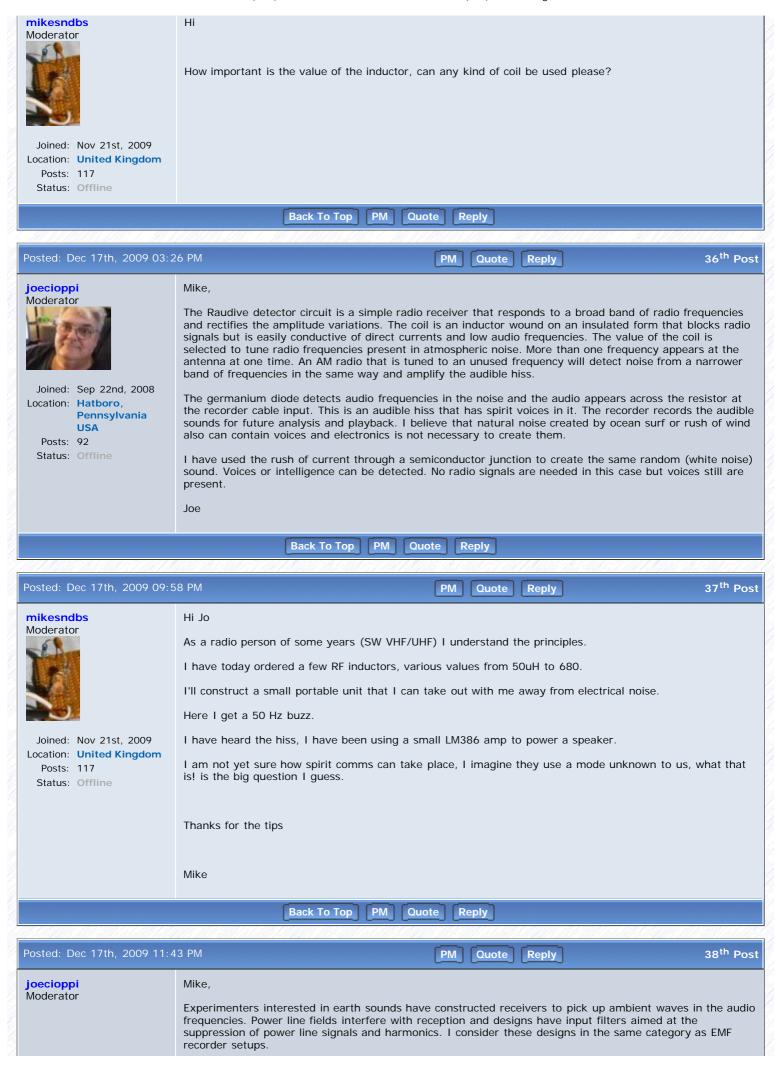
Posted: Jun 2nd, 2009 06:31	PM	PM Quote Reply	28 th Post
eyewave Member	are germanium diodes 1N60 good?		
Joined: Feb 11th, 2009 Location: Posts: 122 Status: Offline			
	Reak To Top DM	Quete	

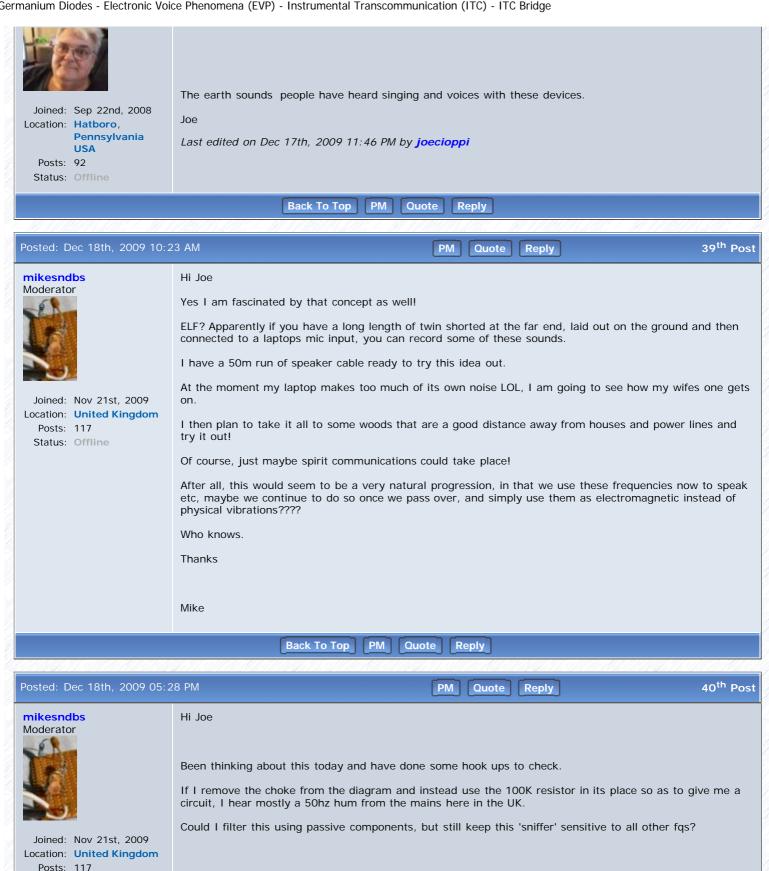
Back To Top PM Quote Reply





http://www.itcbridge.com/forum/view_topic.php?id=83&forum_id=5[09.04.2011 18:53:28]





Mike

Status: Offline

Current time is 06:53 PM

Thanks

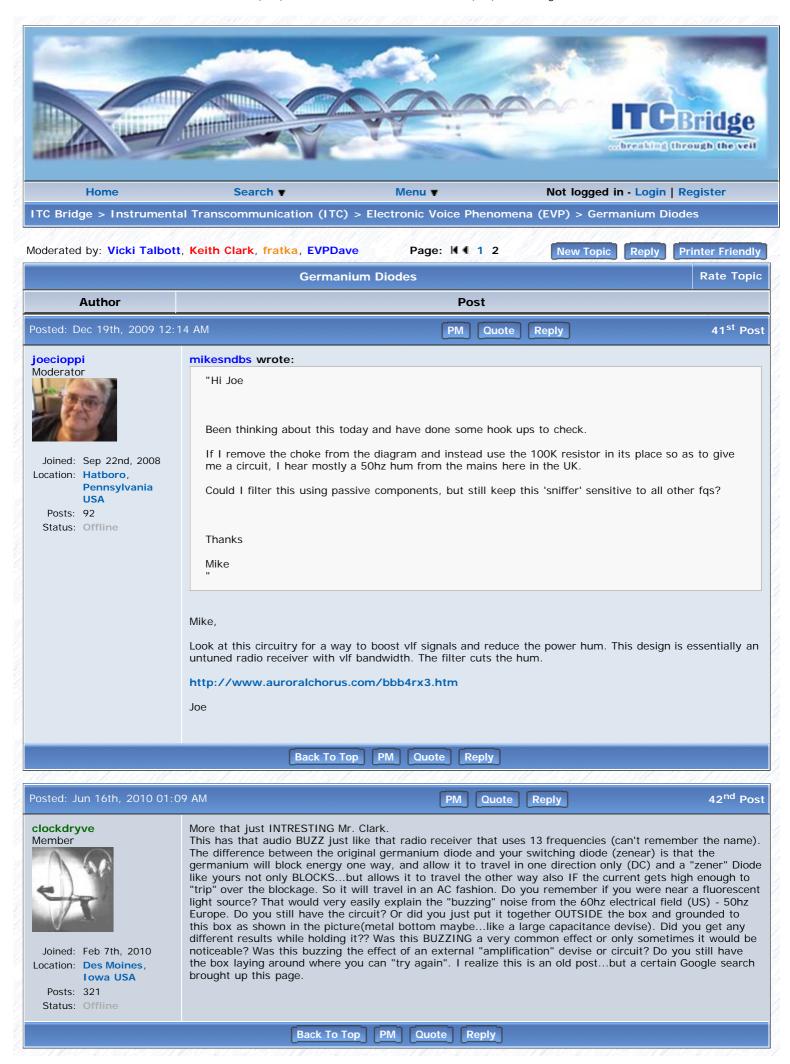
Back To Top PM Quote Reply

Page: 1 2 1

ITC Bridge > Instrumental Transcommunication (ITC) > Electronic Voice Phenomena (EVP) > Germanium Тор Diodes

Forum Jump -->

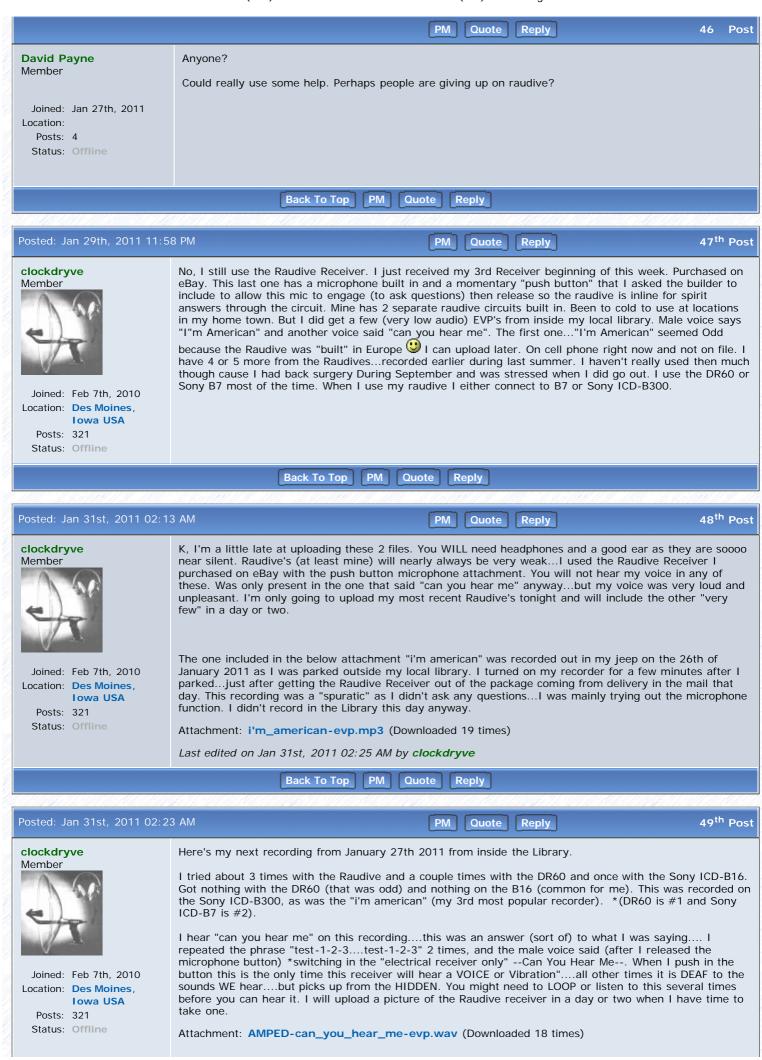
UltraBB 1.17 Copyright © 2007-2008 Data 1 Systems Page processed in 0.7106 seconds (20% database + 80% PHP). 29 queries executed.

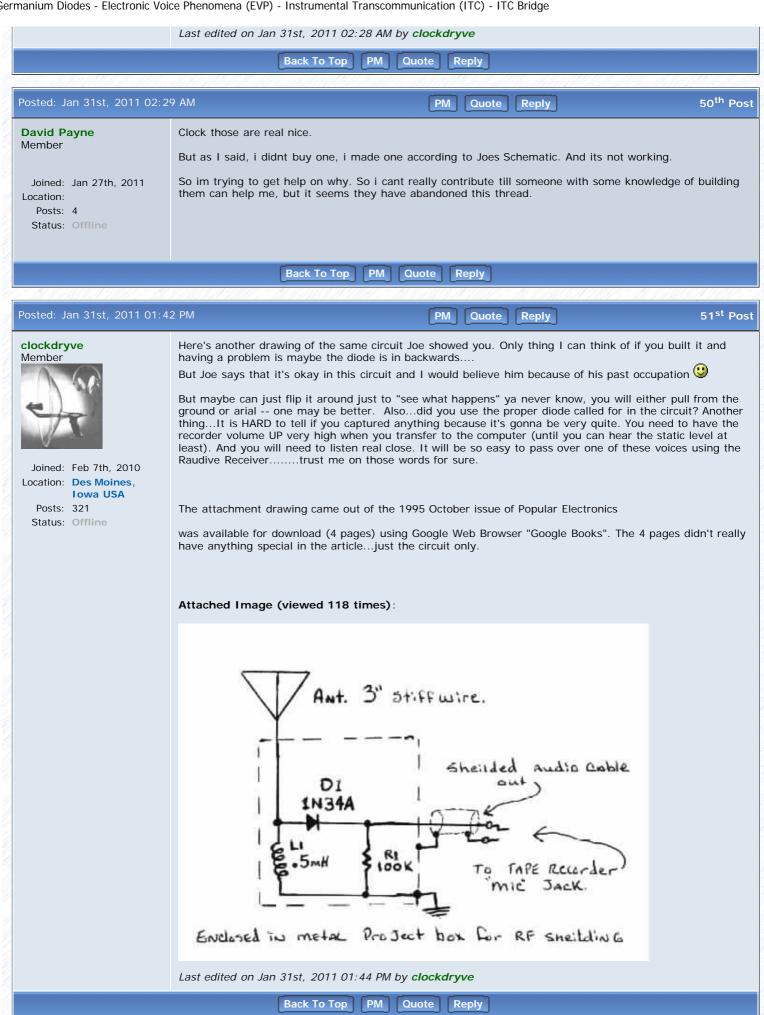




th

Posted: Jan 29th, 2011 11:44 PM



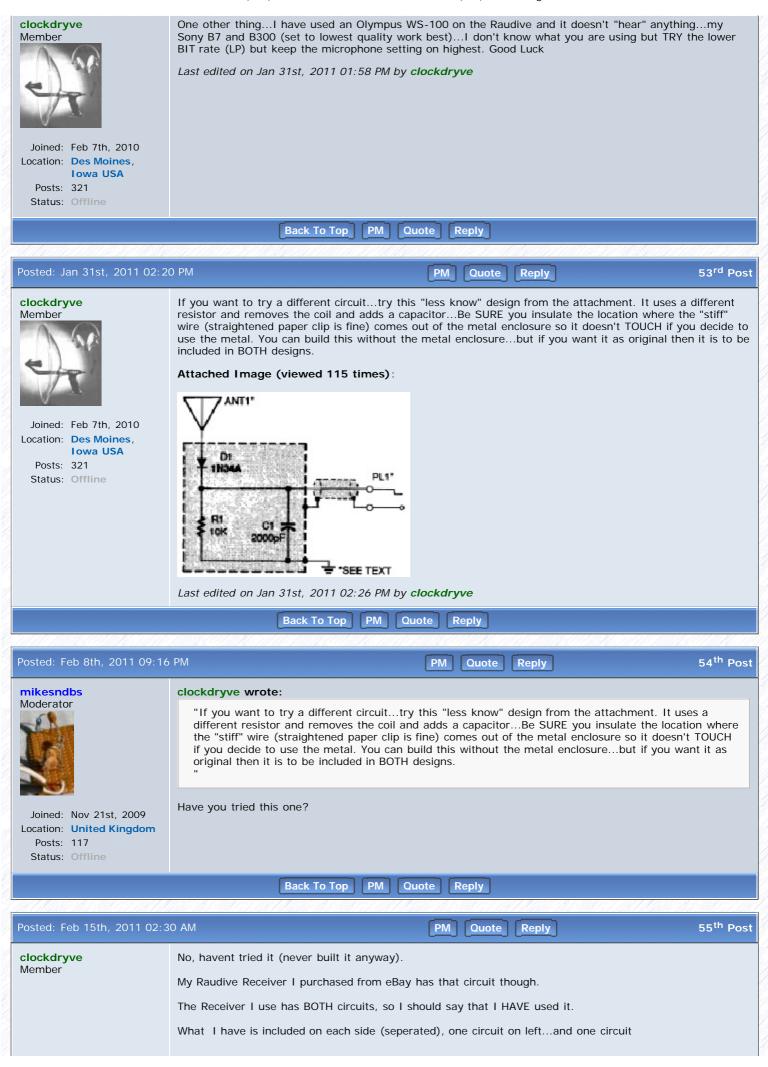


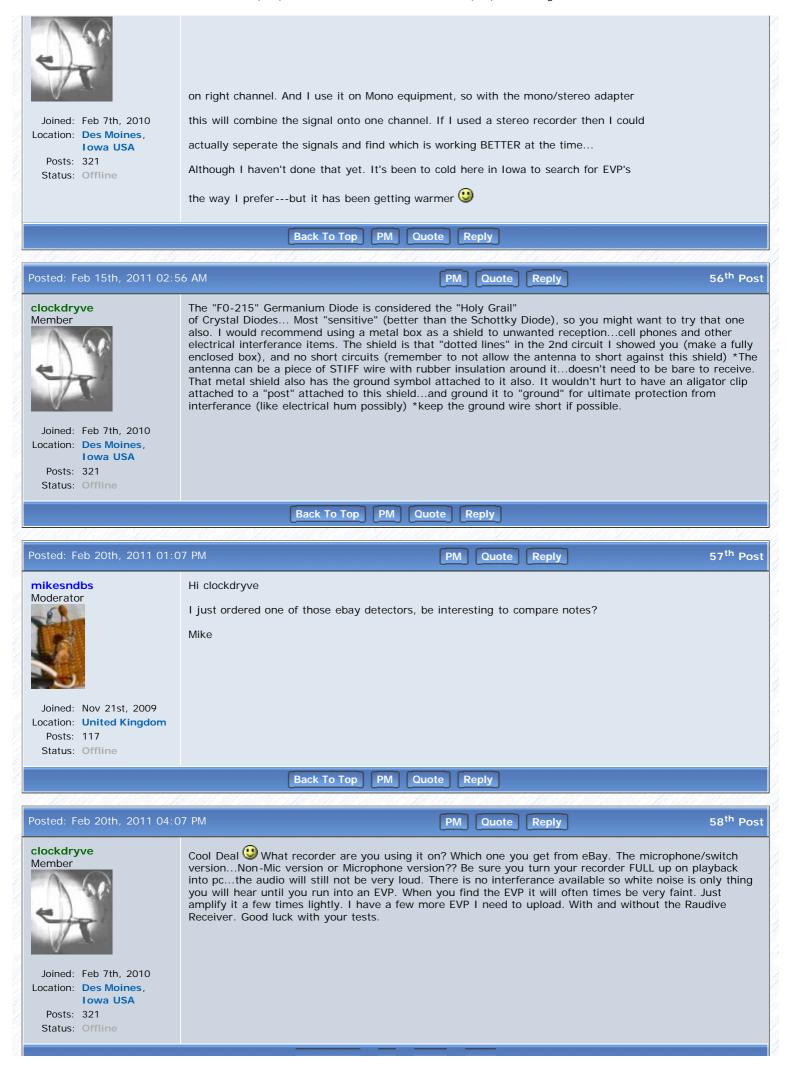
PM

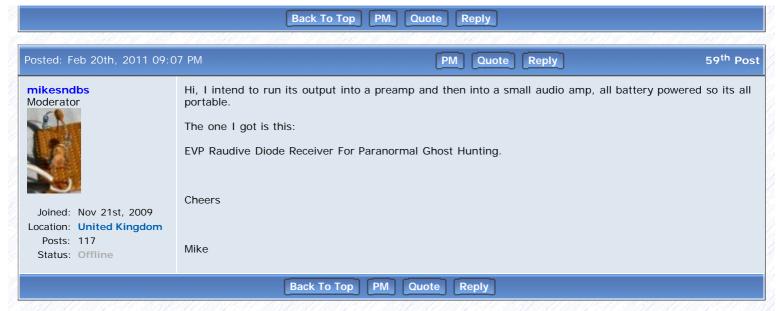
Quote

Reply

52nd Post







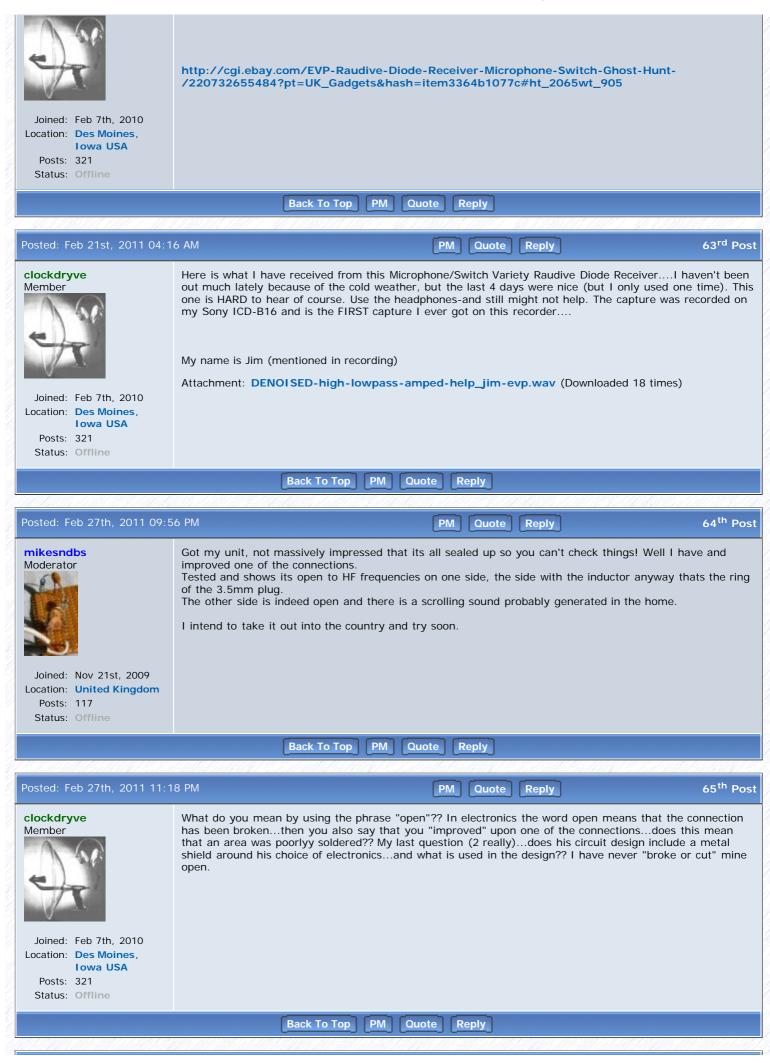
Posted: Feb 20th, 2011 09:48 PM	PM Quote Reply	60 th Post



Back To Top PM Quote Reply

Posted: Feb 21st, 2011 01:	6 AM PM Quote Reply 62 nd Post
clockdryve Member	Here is the link to the eBay site with the Raudive Diode Receiver with the push button microphone option. This is actually the picture he sent me of MY receiver after he modified to my specifications
	Now they are an option to other buyers at a higher cost than without the switch of course

Status: Offline



http://www.itcbridge.com/forum/view_topic.php?id=83&forum_id=5&page=2[09.04.2011 18:54:14]

Posted: Feb 28th, 2011 11:	51 AM PM Quote Reply 66 th P
nikesndbs Moderator Joined: Nov 21st, 2009 Location: United Kingdom Posts: 117 Status: Offline	 Hi some clarification :-) In this case open was used to indicate 'receptive to' Yes, I was annoyed to find a earth loop buzz on the one channel so when I opened it I was not surprised to discover a bad connection. There is a resistor with one of its legs sticking through the card cover that is meant to touch the foil wrapper. He had not cleaned the leg and it still had gum on it, so I cleaned it and used a clip to attach it to the foil Yes, he has a foil wrapper around the circuits with a card insulator Anyway I tried it last night using just a simple cassette recorder. I found it to be quite sensitive on its own. The attached file (compressed and cut due to size limits here) will let you hear the results. All I can hear is some bumps that might be due to tape impurities. With no audio pick up, they are surprising all the same.
	I don't hear any evp type voices but then I am bad at that. Let me know? Attachment: R.Diode27.2.11.mp3 (Downloaded 11 times) Back To Top PM Quote Reply
Posted: Apr 9th, 2011 06:1	
MrZeta Member	Howdi,
The second	Not alot of time but I wanted to say hi Good info on the diodes I have been dealing with trying to quantify all this - I still am in disbelief and have my issues - however and I havnt got back into working with this almost 3 years now - why - cause the last few recordings I ge I couldnt explain - kind of a shock an awe deal
Joined: Jun 8th, 2008 .ocation: Maine USA Posts: 23 Status: Online	I have discovered some things and I really hate to devulge because I have felt so srong that the world really isnt ready for this I am not here to judge - it is like a thing inside me that prevents me or makes me feel that way - could be bad entities succeeding - who knows However - I am going to shed some light to help you
	 Dont use opamps (anymore) (note to to the prev post on peamps etc When I get a religious station popping in with no tuning circuit for a few seconds; that worries me LOL had to start from square oneout goes the pretty little opamp
	 So - go discrete - diodes, pn junctions, there seems to be some collectiveness hereyou see how slow this all taking place? I am looking at more front end discrete sophistication - but I got personal problems, stuff to do, things that seem to hinder my work - thats why I am releasing what I know, or have been supposedly told by 'outside' sourcesbelieve me this is hard for me to deal withbut I have improved since the last recording and want to get back into this As for the ebay stuff and Raudive design (with antenna!) - one experiment was to use the crystal radio - wiggling the diode was like changing stations quicklythen theres 1500AM land Save your money - \$70+/- for this equipment? WowI would investigate the circuit but I wouldnt trust it wouldnt trust
	 itwhyits a crystal radioyou dont want radio waves. Example (untested by me yet) was a 600 or 10K ohm resistor input across mic input to recorded (IE no mic - just the resistor!) - results were obtained. We are looking at electromagnetic induction here (one means of many)ie just electrical OR magnetic, o boththere is a list

2

Germanium Diodes - Electronic Voice Phenomena ((EVP)) - Instrumenta	I Transcommunication	(ITC)) - ITC Bridge
---	-------	-----------------	----------------------	-------	----------------

